


Digital((Giving in the Diocese of Bristol

Your guide to the Your duide to the contactless, online, and QR code giving rollout in 2022



Diocese of Bristol

Hello,

I'm genuinely thrilled to be working with the National Giving Team to enable contactless giving across the diocese.

With this project we hope to open up digital giving as an option to churches that have been put off by the cost or lack of technical expertise in choosing a device.

With every one of these 30 free devices I will be available to support, guide and encourage you as you seek to introduce new ways of giving into your church.

Whether it be setting up your online account or integrating contactless into your regular church life I can't wait to work with you all in funding the work of God's Kingdom within our diocese.

Naomi BucklerGiving Adviser

naomi.buckler@bristoldiocese.org 0117 906 0100



Contents

Hello	p. 2
Introduction	p. 4
Benefits of digital giving	p. 6
Using digital giving	p. 8
Case studies	p. 10
Project information	p. 12
Next steps	p. 14
What devices are available?	p. 16
Application guide	p. 18
Contact details and FAQS	p. 26

 $oldsymbol{3}$

Introduction

People like to give in different ways and for different reasons to churches across the country, and many churches are indebted to the generosity of those who have chosen to support its presence in a local community. As we increasingly move towards being a cashless society, it is important that churches can receive gifts in the way people find it easiest to give.

With **card** having overtaken cash as the **preferred form of payment** in society generally in 2017, we know that having the ability to accept **digital donations** is going to be key for many churches in the years to come.

Last year alone, churches across the country received digital donations of almost £4m. That's why the Church of England's National Giving Team is embarking on a three-year project to help thousands more churches get started with digital giving.



What is digital giving?

Digital giving refers to donations made using a bank card or smart device, such as a mobile phone, either via a contactless donation unit or through an online giving page accessed through a web browser or QR code.

Many of us will have got used to recent changes in technology that mean paying for something with a card in a shop often means **simply tapping the card** against a reader, rather than inputting your PIN, or even making the payment on a device using Apple Pay or Google Pay. Similarly, it's often an option to pay online using **Apple Pay or Google Pay**, rather than manually inputting one's card details.

Pilot schemes

Last year, we ran four pilots with dioceses across the country to test out different types of devices and ways of training churches. Taking on board everything we learned from that experience, this year we're beginning to rollout a streamlined approach to helping churches get going with digital giving with the aim of working with each diocese in the country by the end of 2024.

What are the benefits of digital giving?

Enabling people to give to churches using digital mechanisms makes it **easier for people to give** when they wish to do so—and in many cases could be what allows that person to make a donation in the first place given **they may not be carrying cash**.

Safe and secure

Digital giving mechanisms are also a **safe and secure** way to receive donations. Funds can often be settled into your church's bank account the next day and into **personal data** is stored on contactless donation **no personal data** is stored on contactless donation devices, meaning both the person giving and you as the church receiving the gift can have a **high level of** trust in the donation process.



Average annual income per device

Contactless - £1000

Online - £680

Average donation per device

Contactless - £9 Online - £40

Higher donations

The level of donations your church might receive through digital giving will depend on the context of your church (not least how many people visit your church in some capacity), where you are in the country, and how well your digital giving mechanisms are promoted within the church and wider community. It is also difficult to say whether this is all new giving, but we suspect much of it is because of the reasons given earlier about contactless donations typically being higher than cash.

The average contactless donation is typically **three times** that of a cash donation, indicating that not only is the **ability** to make a contactless donation important but that people also tend to **give more** important but that people also tend to **give more generously** when this option is available. In our experience, the **average contactless donation** is about £9. Similarly, giving online tends to result in much higher donations, with the **average gift being** around £40.

In our experience so far through the pilot schemes, which have taken place in a number of different dioceses, churches are, on average, likely to raise around £1,000 in their first year of using contactless giving with many churches on track to take significantly more than this. In terms of online giving, the average amount donated to a church across the course of a year is around £680. These figures should be taken as a guide rather than a guarantee but give some indication of the value that digital giving mechanisms can have.

How and when might our church use digital giving?

Churches have found many creative ways to incorporate digital giving into their everyday worship and ministry. Online and contactless giving are particularly well-suited to donations your church might receive from **one-off visitors**, though many churches also find that members of their congregation like to give via these mechanisms too.

Does your church receive **visitors throughout the week** who drop in to look around the building?

Or does your church host a **variety of events** that might have visitors attending, for example: life events, summer fetes, carol services, parent and toddler groups, or tea and coffee mornings?

These are all opportunities where enabling people with convenient ways to give can result in donations that your church might not otherwise have received.



Multiple solutions

The key to success with digital giving is to promote how to give in the right context. This might look like a contactless donation device situated in a prominent location in your church, with signs elsewhere that mention where the device is and what the impact elsewhere that mention where the device is and what the impact of giving is for your church. Or it could look like printing a QR of giving is for your church. Or it could look like printing a QR or invited to scan on their smartphone. Doing so would then are invited to scan on their smartphone. Doing so would then take them to your church's online giving page, where they could make a donation.

Both the National Giving Team and your diocesan giving team are here to help you **get the most out of digital giving** and we will be providing lots of resources and training during the course of this project.

Experiment

Simply having these mechanisms in place does not automatically mean your church will start receiving donations, but having a range of mechanisms that are clearly signposted ensures it is as easy as possible for those who wish to support churches to do so.

The average amounts you receive will vary depending on where your church is, how many people come to your church, and what sort of device you have. You may want to experiment with your digital giving setup to find the most effective way of offering people the opportunity to donate.

AscensionBalham



Ascension Church in Balham received a contactless donation unit as part of a contactless pilot with Southwark Diocese in **June 2021**. Over the following six months they managed to raise around £2,500 through the device with the vast majority of this being 'new donations' that they previously would not have expected to receive.

The church is situated just off the main road through Balham and draws large numbers of visitors thanks to the excellent 'Parish Coffee', a **community coffee shop** in the main building of the church serving high quality hot drinks and food five days a week. Alongside the coffee shop, further activities such as **toddler groups and drop-ins** are run, making use of the welcoming atmosphere and comfortable space. The contactless device is situated near some **further information about the church** and gives a gentle encouragement for people to give as they move around the church building.

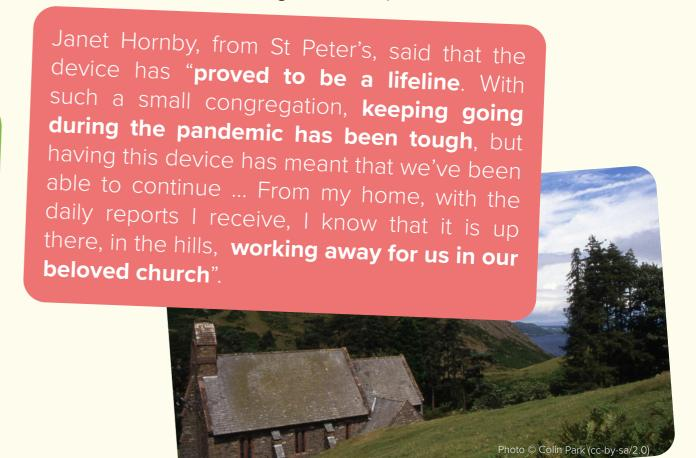
"We've been really encouraged by the generosity of people in giving to the church through the contactless device. We have hundreds of people come into the church each week and most of them are already buying a coffee or a cake from us, so we weren't sure how many would then want to part with more of their cash, but what we've seen is that people have been really generous. The device gives people that opportunity. It's not in your face, it's nice and contemporary, we've put our branding on the screen so people know it's part of what we do, and people have responded. It's been great!"

Revd Marcus Gibbs





St Peter's Martindale is a **rural church in Cumbria** that has a small congregation but is popular as a stop-off for walkers exploring nearby fells in the Lake District. Despite being in a **remote location**, they were able to set up a **high-gain antenna** to access mobile signal which connects their contactless donation device to the internet but also enables visitors to the church to access signal too. St Peter's received their device in May 2021 as part of the first pilot scheme run with the Diocese of Carlisle. To date, they've **raised over £1,100** through contactless giving, which has been a valuable stream of income for the church amidst the challenges of the pandemic.



Project information

The Diocese of Bristol has **30** free contactless donation devices to allocate to churches thanks to its partnership with the National Giving Team. This section explains more about the particulars of the project, the types of devices available and key information about them, and the timescales of the project that each church taking part will need to be able to meet.

It is important that devices are given to churches who will get the most use out of them. Part of this is due to visitors coming into contact with the church, but there is also an investment of time that needs to be made in terms of training up various members of the church to operate the device, considering where it is best placed and at what events it might be used, whether some additional signage is needed around the device, and so on.



Applications will be assessed based on:

- The likely suitability of the church for a device, taking into account estimated visitor footfall across services and events.
- What **impact** the church anticipates contactless giving will make for them.
- Aiming for a reasonable balance of devices geographically across the diocese.

We expect churches receiving a device to take an **active responsibility** to promote the use of their device and ask for support if they encounter problems or need help.

It is for that reason that if churches consistently do not use their device, or only rarely use it, we may ask them to return it so that another church can benefit from contactless giving instead.

Churches who are successful with their application will be required to:

- Set up an online giving page if they do not already have one, using Give A Little—the National Giving Team's preferred provider for online giving.
- Set up an account with the provider of their allocated contactless donation device.
- Attend a digital giving webinar.
- Attend an in-person training session to collect their device.
- Make a financial contribution towards the cost of their device where applicable.

 You are some of their device where applicable.

You or someone from your church will be expected to be able to meet all **of the requirements** listed in the section above.

This is to ensure you receive your contactless donation device on time and have been able to access all the necessary training enabling you to get the most out of digital giving.

Next steps

Complete application form

You will find the link for the application on Parish Buying *here*. Guidance on how to complete the form can be found in the next section of this guide.

by 7th September

Attend a one-hour webinar on digital giving

When you receive your notification of outcome email, if successful you will be asked to register for a webinar on digital giving. It is important that you attend this and we would encourage more than one person from your church to attend if possible.

19th (12pm) or 22nd (6pm) of September

Attend an in-person training session to collect your contactless donation device

We have found that churches see most success from using their devices after receiving in-person training on how to set their device up.

on 14th-15th November

by 10th September

Notification of application outcome

In this email your church will be told whether or not you have been successful in applying for a contactless donation device and, if you have, which device you have been allocated. If applicable, you will also be given the details to make a financial contribution towards your device. If your church is not successful in applying for a device, you will be sent some tips for exploring digital giving and informed of any other schemes available in the diocese that you can access.

by 7th October

Register for a contactless and online giving account

In the notification email you receive you will be sent instructions on how to set up an account with the provider of the contactless donation device you have been allocated. You will also be sent instructions on how to set up an online giving page, if your church does not already have one.

Ongoing

Follow up

Your diocesan giving advisor will be able to see aggregate donation values for your device on a weekly basis. If your device appears to have long periods of no or low activity, they will be in touch to check if you need any support. Churches that consistently fail to engage with their giving advisor may be asked to return their device so that it can be given to a church who will make better use of it.

What devices are available?

There are different types of contactless donation device being given out in this project similar to those pictured here. Each of these device categories have different features making them suitable for different types of churches.

Through the application process the diocesan and national giving teams will decide which device they think is best suited to your church if you have been successful.

All devices have colour screens and can display multiple donation amounts that the giver can choose from. Most can also all accept on-screen Gift Aid declarations (which can then be processed with HMRC in the usual way).



What are the costs?

Some devices have a monthly service fee of up to £15. In addition should you require a SIM card to allow your device to connect to the internet, this would incur a further small monthly fee. If your church has WiFi installed you will not require a SIM card.

You will be **informed of the costs** associated with a device when you are notified about the outcome of your application. If you would like to have a conversation in advance of this date about the likely costs for your church if successful, **please contact your diocesan giving advisor**.

We will assume that at the point you are offered a device, if successful, that **everyone** from your church who needs to agree this level of spend has done so before the deadline for setting up your contactless giving account.





 $\mathbf{6}$

Application form guide

Over the following pages you will find some guidance notes for completing the application form for a contactless donation device. If you have any further questions about how best to answer a particular question, please contact your diocesan giving advisor, whose details are on the last page of this pack. Please be aware that you cannot save partially completed applications.

The form allows you to apply for a single church, a multi-church parish, or a benefice, with the latter two being for a situation where multiple churches would share a device. We would suggest a maximum of three churches to share one device.

If you are applying for multiple churches with the aim of receiving a device for each church, you will need to complete the form multiple times. However, you will only need to undertake 'Stage 1: Registration' once.

The information you provide in your application will be visible to the National Giving Team and also your diocese for the purposes of contacting you with respect to your application. To view our privacy policy for the project, please *click here*.

Stage 1: Registration

Follow the relevant link on **this Parish Buying webpage** and you will be asked to register using your name and email address. Enter the relevant information and follow the instant verification process. This login information will allow you to submit and track your application.

We are using the same system that other Church of England projects use (e.g. Everyday Faith, LiveLent). If you have previously logged in to those sites then the same details will work for our application form.

Once registered you will access a website that will allow you to see any completed applications. Click on 'Submit a contactless application' in the menu bar at the top of the page. A visual guide to the website can be found at the end of this pack.



Please use the card terminal to ozuous make your payment

Stage 2: Application

The first section asks you to confirm that you or someone from your church is able to meet the expectations for churches taking part in the project. Later it will give you the opportunity to put an additional contact to be the lead contact if required.

Following this, you will be asked to indicate if you're applying on behalf of a church, multi-church parish, or benefice and then asked to input a relevant postcode. This will look up the names of churches in that area and you can choose which church, or churches, you are applying for.

18 applying tor.

Stage 3: Project details

In stage 3 you have the opportunity to add an additional contact to your application if you would like another person to either take the lead or be kept up to date with the application process.

We advise that you discuss this application with your PCC to give you support and have general buy-in for the use of the device. Please indicate if this has happened at this stage of the form.

Stage 4: About your church

Stage 4 asks for various identifying details for your church as well as demographic details; for example, how often you hold services and how many people typically attend.

For the questions relating to service and event frequency and visitor numbers, we appreciate that life for many churches looks different now to what it did pre-pandemic. For example, you may find you have had less people returning to in-person services but still have a number of people attending online, if you stream services.

Do your best to answer these questions thinking about what the 'new normal' is for your church rather than how things have been in the past. If you have a fairly consistent number of people that attend services or events online, do count them in your answers.

Stage 5: Digital giving

This section asks a number of questions about what your church has currently tried with respect to digital giving.

You will be asked whether or not you already have a contactless device. Please do say here if you already have a card reader of some kind (e.g., SumUp Air or iZettle), but note that this does not prohibit you from applying.



We see card readers as a **great first step** into contactless giving and want to recognise the initiative of churches who have got going with this mechanism already, but are conscious that they are quite different to the sorts of contactless donation devices we are making available through this project.

If you already have a device the same as or similar to those being offered through the project, you are welcome to still apply but will need to make a good case as to why you should be considered for another device. There is an opportunity on the form for you to state this.

Stage 6: Connectivity

Some devices require a connection to the internet at the time a donation is made; others can store donations offline and then upload them later when an internet connection is available. This means you do not need to have an internet connection in your church building, but if not, someone will be required to take the device to a place that does have a connection (ideally at the end of each day that the device has been used) to upload stored donations (e.g., at home to connect to your WiFi network).

All the devices being offered through this project can connect to the internet via a SIM card, like the ones in a mobile phone. Therefore even if you do not have WiFi in your church building you may still be able to access the internet via a SIM card that comes with the device.

You will need to confirm whether you have good mobile signal in the part of your building where you intend to locate the device so that we know whether this is a suitable connectivity option for you. The best way to check signal strength is to run a mobile internet speed test. **Load this speed test** on a smartphone in your church building and press 'Go'.

You may find it is helpful to try running the speed test on devices connected to different mobile network providers.





All the SIM cards offered with the devices are **multi-network**, meaning they can connect to any available network. Therefore as long as you have reasonable signal strength for one network you should be able to use a SIM to connect your contactless donation device to the internet.

If you have any questions about how to do this, or the results of a speed test, please get in touch with your diocesan giving advisor.

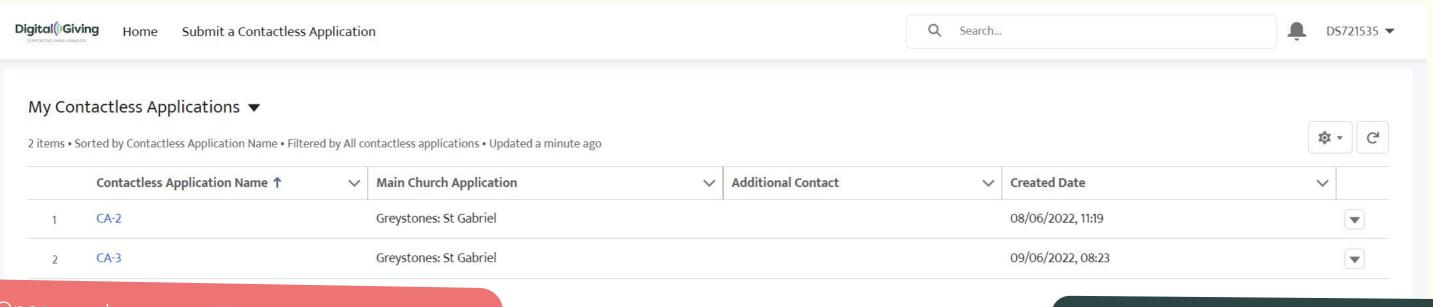
Stage 7: Final Questions

This section gives you the opportunity to enter any other information you think it would be helpful for us to know when assessing your application and church's suitability for a contactless donation device, including an opportunity to indicate a preference for a contactless device type.

Once you click submit on your application, you will be able to access your responses through your login details.

Website guide

Once you have registered and login you will see a display similar to this, albeit without the applications for "Greystones: St Gabriel". To begin your application, click on 'Submit a contactless application' in the menu bar at the top of the page.



Once you have completed an application, your submission will appear here. Each application has a distinct identifying code or 'Name' and if you have any issues with your application, please make sure to note this down when speaking with your diocesan advisor.

If you have applied for multiple churches, you will see these listed here as well.

If you wish to edit your application, click on the 'Name' which will open a list of each answer you have given. You can then double click or click on the pen icon to change your answers.

If you make a change, we would advise mentioning this to your diocesan advisor to ensure this has been completed prior to any assessment for suitability of a device.

If you wish to edit your account details (e.g. change your password), click on the down arrow in the top right. Then click 'My Profile' which will bring you to your personal details.

You can use this site to keep up-to-date with your application, although we will email once the application period is over to confirm if you will receive a contactless donation device.

You will also be able to book on training sessions, webinars, and access further online support through links found on here.

Contact details

For most queries your first port of call should be your diocesan giving advisor. They will then be able to point you in the direction of anyone else who may be suitable to contact depending on the question you have. From summer 2022 there will be a national digital giving support desk that will be able to field all concerns you may have with your device. Further information about this will be sent when it is up and running.

FAQs

A wide range of additional information can be found on our FAQ page on the following website:

https://www.churchofengland.org/ digital-giving-rollout

For queries and more information on this and any other generous giving topics, please do get in touch.

Naomi Buckler Giving Adviser

naomi.buckler@bristoldiocese.org 0117 906 0100



Diocese of Bristol

